

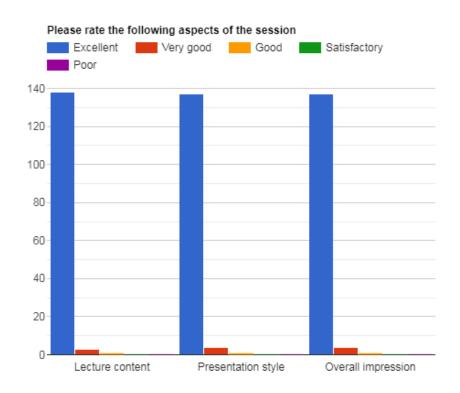
Summary Feedback

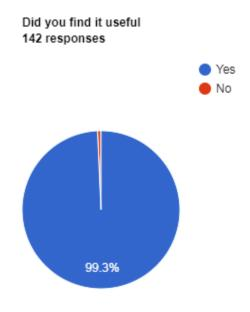
ST1 – ST4 Teaching Programme 2024

DKT FRCR 2B Practice Viva (Session 68)
THE POT-POURRI OF FRCR VIVA CASES
Top Tips, Differentials, "A to ZEE" & More! (Part 9)
(20th June 2024)
Delivered By:
(Sami Khan)

Summary Points:

- ST1-ST4 teaching programme 2024 FRCR 2B Practice Viva Session 68: 2.5 hours teaching time
- Total Attendees: 448 from 39 Countries (Algeria, Australia, Bahrain, Bhutan, Canada, Dominica, Egypt, Germany, Ghana, Hong Kong, India, Indonesia, Iraq, Ireland, Jordan, Kenya, Kuwait, Libya, Malaysia, Maldives, Namibia, Nepal, Nigeria, Oman, Pakistan, Qatar, Saudi Arabia, South Africa, Sri Lanka, Sudan, Swaziland, Tanzania, Türkiye, UAE, UK, Ukraine, Yemen, Zambia, Zimbabwe).
- Total feedback received from 142 participants





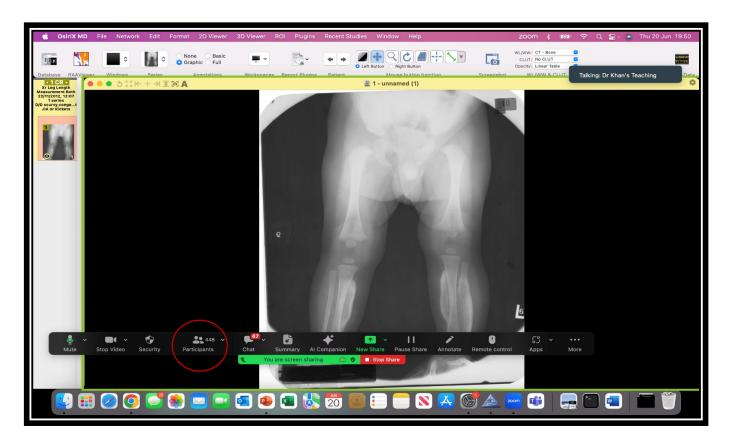
Testimonials

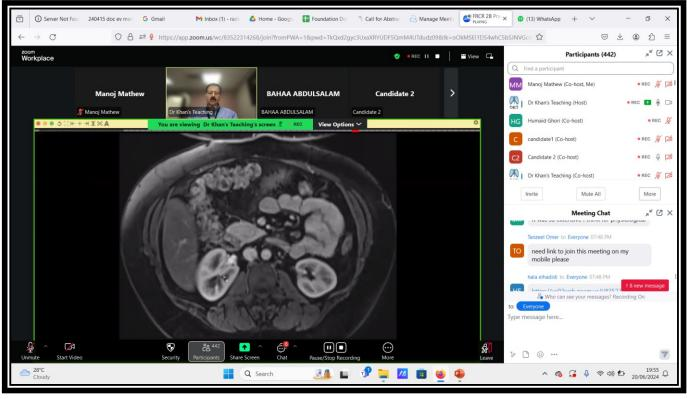
- Thank you so much Dr Khan, amazing cases shown. You literally showed me everything I wanted to revise just before the FRCR 2B exam! Genuinely so thankful! (UK).
- I am actually getting better! This is down to great teaching (UK).
- Excellent session by the legend of radiology, Dr Khan (UK).
- You are a blessing to us sir, I wish I was your resident, it would've have been magical (Pakistan).
- The detailed explanations with the classic images that highlighted the findings in each cases were the most useful (Nigeria).
- Very well done. Variety of cases have been shown with appropriate discussion on differentials. Quick revision (Pakistan).
- Wonderful teaching session. Thank you for being so generous with your time (UK).
- Lovely potpourri of superb cases (UK).
- I liked the anatomy illustration. Very skilled method of learning (Saudi Arabia).
- Going over anatomy of inner ear and base of skull was helpful- weak area for me (UK).
- Review and revision of theory helps memorise and understand the cases (Algeria).
- Explanation is excellent by Dr. Khan, just perfect (Qatar).
- Excellent dedication and depth of knowledge (Pakistan).
- The cases and tips including slides on differentials were amazing (South Africa).
- Great adult and paediatric cases with fantastic explanations, slides to compliment after hot seat teaching. Invaluable tips for the 2B exam with emphasis on appropriate differentials (UK).
- Real cases (Pakistan).
- Everything was useful (Pakistan).

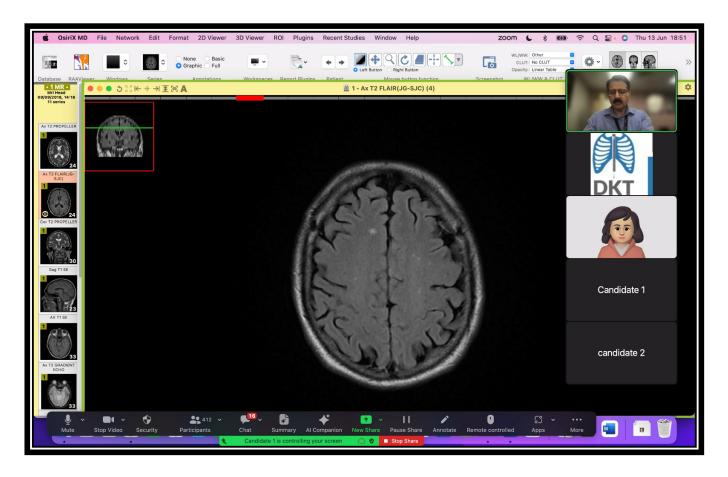
- "How to answer exam technique" was the most useful aspect (UK).
- Good cases (India).
- Great cases (UK).
- Interactive (Pakistan).
- Superb session (Pakistan).
- "How to work out on metaphysical abnormalities in children" was the most useful aspect (UK).
- Case discussion was the most useful (Qatar).
- Content and explanation were the most useful (UK).
- Qualified lecture (UK).
- The teachings were the most useful (Saudi Arabia).
- Excellent cases and teaching (Saudi Arabia).
- Post case tips and advices were very useful (Jordan).
- Very good case series. Very helpful (UK).
- Tips to rule out differential were the most useful (Pakistan).
- Nick vivas were great (Sri Lanka).
- Anatomy correlation and differential were the most useful aspects (Pakistan).
- Dr Khan's disscusion was the best part (Iraq).
- Case based teaching with excellent detailed explanation (Egypt).
- Excellent cases with anatomy teaching (Pakistan).
- Benign liver lesions and different liver MRI sequences were well explained (UK).
- Case explanation was the most useful aspect (Egypt).
- Very helpful (UK).
- The discussion in the session was the best (Egypt).
- Excellent explanation of the cases with presentation (UK).
- I liked the differential diagnosis and discussion of each of them apart the most (Egypt).
- Excellent cases and discussion (Egypt).
- Very good learning platform (India).
- Excellent session (Pakistan).
- Wonderful as always (UAE).
- The liver enhancing phases were the best (Qatar).
- Excellent cases and teaching (UK).
- Very nice lecture, with variety of cases (Pakistan).
- Thank you for an excellent session (Pakistan).
- Explanatory aspects were the most useful (UK).
- Excellent cases (UK).
- All aspects were useful (Pakistan).
- Explanations of the cases were useful (Oman).
- Excellent case compilation (India).
- I liked the extensive teaching and learning points (UK).
- I liked the teaching and explanation (UK).
- All teaching is very informative and high class (UAE).
- Excellent content and delivery (UK).
- Key points teaching from sir were the most useful (Maldives).
- Content, Explanations, images and cases were excellent (Türkiye).

- Very useful cases with great discussion and lots of anatomy which will help in viva exams (UK).
- Excellent teaching! (UK).
- Great cases and explanations (UK).
- "The anatomy's importance" was the best aspect (UK).
- Amazing cases (Libya).
- Another great session by Dr. Khan (Iraq).
- Extensively discussed basics (UK).
- It was perfect (UAE).
- Excellent teaching cases (Pakistan).
- The whole lecture was useful (Egypt).
- Excellent variability of case and excellent discussion (Kuwait).
- The teaching style was the best (Nigeria).
- Amazing explanation of cases (Iraq).
- Excellent cases (China).
- It's always good (UK).
- Appreciated very much (India).
- Everything was perfect (Pakistan).
- Its good (Yemen).
- It was perfect (UAE).
- Keep on with the excellent work (Nigeria).
- Excellent session (Pakistan).
- Very comprehensive session (UK).
- Excellent. 5 stars! (Pakistan).
- Wonderful (Iraq).
- Very informative (Saudi Arabia).
- Perfect (Egypt).
- Impressive (South Africa).
- Excellent (Egypt).
- Thank you for the excellent session (UK).
- It's amazing (Egypt).
- Very informative (Saudi Arabia).
- Thanks sir. Very useful lecture (Saudi Arabia).
- Excellent session (Pakistan).
- Very good. Thank you (Sri Lanka).
- Excellent method of teaching (Algeria).
- Very nice session (Maldives).
- Perfect (Türkiye).
- Wonderful session. Thanks (Yemen).
- A great session with informative discussion and diverse cases (UK).
- Best tuition. Thank you so much Doctor (Qatar).
- Brilliant session (Pakistan).
- Perfect (Yemen).
- Very educative (Nigeria).
- Absolutely wonderful (India).

- Super excellent (Nigeria).
- Wow! (Egypt).
- Excellent teaching (Nigeria).
- Awesome (Indonesia).







======XX======XX========